

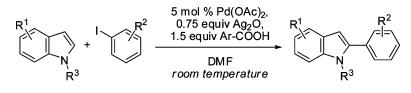
Communication

Room Temperature and Phosphine Free Palladium Catalyzed Direct C-2 Arylation of Indoles

Nathalie Lebrasseur, and Igor Larrosa

J. Am. Chem. Soc., 2008, 130 (10), 2926-2927 • DOI: 10.1021/ja710731a

Downloaded from http://pubs.acs.org on February 8, 2009



 R^1 , $R^2 = -OH$, $-CH_2OH$, -CHO, -Br, -CN, ...

More About This Article

Additional resources and features associated with this article are available within the HTML version:

- Supporting Information
- Links to the 11 articles that cite this article, as of the time of this article download
- Access to high resolution figures
- Links to articles and content related to this article
- Copyright permission to reproduce figures and/or text from this article

View the Full Text HTML





Published on Web 02/16/2008

Room Temperature and Phosphine Free Palladium Catalyzed Direct C-2 Arylation of Indoles

Nathalie Lebrasseur and Igor Larrosa*

School of Biological and Chemical Sciences, Queen Mary, University of London, Mile End Road, London E1 4NS, United Kingdom

Received November 30, 2007; E-mail: i.larrosa@qmul.ac.uk

Direct C-H functionalization has emerged over the past few years as an attractive strategy to enhance molecular complexity.¹ However, in spite of major advances in this field, the important aryl-aryl bond formation is still almost exclusively carried out by traditional cross-coupling reactions, which require a differential prefunctionalization of both aryl coupling partners.² Indeed, the few currently available methods for direct C-H arylation suffer from the need for drastic conditions, elevated temperatures (125 to 150 °C), and long reaction times (24 to 48 h) which significantly limit their scope and functional group tolerance. Recently an elegant methodology for the C-2 arylation of indoles based on a Pd^{II/IV} cycle that allows the use of lower temperatures (room temperature to 80 °C) has been reported.3 However, this oxidative approach suffers the limitation of requiring noneasily accessible iodine(III) arylating reagents. Therefore, a milder methodology able to carry out the direct arylation at room temperature with the extensive pool of commercially available aryl iodides would be highly desirable.

Since indoles are ubiquitous among biologically active natural products and pharmaceutical compounds, their arylation reactions are of considerable importance.³⁻⁵ The limiting step in the arylation of indoles in a Pd^{0/II} catalytic cycle is believed to be the electrophilic palladation of the electron-rich palladium(II) species I (path a, Scheme 1).4g Silver(I) salts are commonly employed to abstract halide anions from transition metal complexes thus rendering them more electrophilic.⁶ Therefore, we reasoned that by using an appropriate silver(I) salt to remove the iodide from the palladium-(II) complex I, a cationic palladium species (IV), which would be more electrophilic toward the indole unit (Ar'-H), could be generated, thus increasing the rate of the palladation step (path b). Initially, silver-mediated ligand metathesis of I would afford complex III. The crucial choice of a relatively poorly coordinating carboxylate as the counterion should allow the dissociation to the cationic species IV in catalytically useful amounts.⁷ At the same time, the carboxylate would act as a base in the electrophilic palladation step.⁸ We report here a methodology based on this reasoning which allows the direct arylation of indoles at room temperature under very mild conditions.

As a starting point, we analyzed the coupling between *N*-methylindole (1) and iodobenzene (2, Table 1). In order to easily test several silver(I) carboxylates, a procedure to generate them *in situ* from Ag₂O (0.75 equiv) and the corresponding carboxylic acid (1.5 equiv) was employed (compare entries 2 and 4). The substitution on the carboxylic acid had a dramatic effect on the efficiency of the reaction, showing an inverse correlation with its pK_a (entries 5–9). *ortho*-Nitrobenzoic acid was found to be the best carboxylic acid, affording the C-2 arylation adduct **3** with complete conversion and a remarkable 92% isolated yield after 7 h at *room temperature* (entry 9).

We next examined the scope of the reaction with a variety of differently substituted aryl iodides. As shown in Table 2, excellent **Scheme 1.** Working Hypothesis: Highly Activated Palladium(II) Species for C-H Arylation



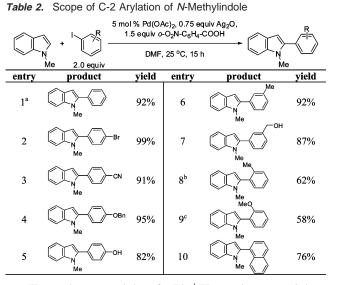
Table 1. Optimization of the Room Temperature Coupling between *N*-Methylindole (1) and PhI $(2)^a$

		5 mol % Pd(OAc) ₂ , base, RCO ₂ H	
N 1 Me	+	DMF, 25 °C , 18 h	N 3 Me
entry	base	acid	conv (%) ^b
1	K ₂ CO ₃	none	<5
2	AgOAc	none	53
3	Ag_2O	none	12
4	Ag ₂ O	CH ₃ CO ₂ H	49
5	Ag_2O	o-MeO-C ₆ H ₄ -CO ₂ H	13
6	Ag ₂ O	o-Me-C ₆ H ₄ -CO ₂ H	51
7	Ag_2O	o-Ph-C ₆ H ₄ -CO ₂ H	95
8	Ag ₂ O	$p-O_2N-C_6H_4-CO_2H$	81
9 ^c	Ag ₂ O	o-O ₂ N-C ₆ H ₄ -CO ₂ H	>99

^{*a*} Unless otherwise noted, all reactions were carried out using 5 mol % Pd(OAc)₂, 1.5 equiv (entries 1–2) or 0.75 equiv (entries 3–9) of base, 1.5 equiv of acid, 1.0 equiv of 1 and 2.0 equiv of 2 in a 0.5 M solution, for 18 h at 25 °C. ^{*b*} Conversion measured by GC using an internal standard. ^{*c*} The reaction was carried for 7 h.

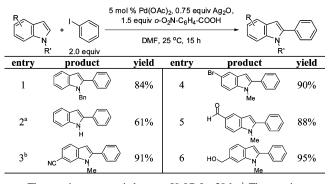
yields are obtained in the reaction of N-methylindole with several aryl iodides. Both, electron-withdrawing (entries 2 and 3) and electron-donating substitutents (entries 4-9) are suitable. The reaction conditions are compatible with nitriles, ethers and, remarkably, even with bromides and unprotected benzylic alcohols (entries 2 and 7) that could be easily substituted or oxidized under harsher conditions. Even the more acidic phenol group (entry 4) was also found to be compatible with the reaction conditions. It is noteworthy that most of the substrates afford quantitative conversion to products greatly facilitating the purification process. In addition, no C-3 arylation was observed in any of the examples.⁹ As expected, the more hindered ortho- substituted aryl iodides react considerably more slowly than the meta- and para- counterparts and afford slightly lower yields (entries 8-10). Notably, the highly reactive 2-(o-methoxyphenyl)-N-methylindole is obtained in moderate yields under these mild conditions (entry 9).

We next examined the substitution in the heteroarene moiety (see Table 3). Gratifyingly, the methyl group in the nitrogen of the indole can be replaced for a benzyl group without affecting the yield (entry 1). Interestingly, free N–H-indoles are less reactive



^a The reaction was carried out for 7 h. ^b The reaction was carried out for 24 h. ^c The reaction was carried out with 5 equiv of the iodoarene for 38 h.

Table 3. C-2 Arylation of Functionalized Indoles



^a The reaction was carried out at 50 °C for 38 h. ^b The reaction was carried out using 10 mol % Pd(OAc)2.

under this system (entry 2) requiring 38 h at 50 °C to afford 62% of the C-2 arylated product. As for the substitution on the benzene ring of the indole unit, it can incorporate a wide array of functional groups such as nitrile, bromide, aldehyde, and benzylic alcohol (entries 3-6).

Mechanistically both a Pd^{0/II} and a Pd^{II/IV} catalytic cycle are conceivable. A PdII/IV cycle has been suggested in a related C-H arylation system using silver acetate in acetic or trifluoroacetic acid as the solvent but at much higher temperatures (120 to 140 °C).¹⁰ Otherwise, removal of iodide from a palladium(II) species by Ag₂O has also been suggested in other cross-coupling processes.¹¹ In our system, the mechanistic rationale must account for the important role of the base. Indeed, the counterintuitive inverse correlation between the pK_a of the conjugated acid and catalytic activity is consistent with the hypothesis suggested in Scheme 1. Furthermore, an important solvent specificity for the highly coordinating DMF

was found.¹² This would be explained in terms of an easier formation of cationic species IV.13

In conclusion, we have developed a new methodology that allows for the first time the direct C-2 arylation of indoles with aryl iodides at room temperature without the presence of phosphines or other ligands. These mild conditions permit a broad set of functionalities both in the indole and in the aryl iodide units, and a variety of novel compounds have been prepared in excellent yields. Mechanistic studies toward the understanding of the catalytic cycle are under way.

Acknowledgment. We are grateful to Prof. Anthony G. M. Barrett for his support. We also gratefully acknowledge the EPSRC National Mass Spectrometry Service, University of Wales Swansea.

Supporting Information Available: Detailed experimental procedures and characterization data for new compounds. This material is available free of charge via the Internet at http://pubs.acs.org.

References

- (1) (a) Alberico, D.; Scott, M. E.; Lautens, M. Chem. Rev. 2007, 107, 174. (b) Campeau, L.-C.; Stuart, D. R.; Fagnou, K. Aldrichimica Acta 2007, 20, 35. (c) Satoh, T.; Miura, M. Chem. Lett. 2007, 36, 200. (d) Seregin, I. V.; Gevorgyan, V. Chem. Soc. Rev 2007, 36, 1173. (e) Godula, K.; Sames, D. Science 2006, 312, 67. (f) Kakiuchi, F.; Chatani, N. Adv. Synth. Catal. 2003. 345. 1077.
- (2) (a) Corbet, J.-P.; Mignani, G. Chem. Rev. 2006, 106, 2651. (b) Hassan, J.; Sevignon, M.; Gozzi, C.; Shulz, E.; Lemaire, M. Chem. Rev. 2002, 102, 1359. (c) Anastasia, L.; Negishi, E. In Handbook of Organopalladium Chemistry for Organic Synthesis; Negishi, E., Ed.; Wiley: New York, 2002.
- (a) Deprez, N. R.; Sanford, M. S. Inorg. Chem. 2007, 46, 1924. (b) Deprez, N. R.; Kalyani, D.; Krause, A.; Sanford, M. S. J. Am. Chem. Soc. 2006, 128, 4972
- (a) Wang, X.; Gribkov, D. V.; Sames, D. J. Org. Chem. 2007, 72, 1476. (4)(a) wang, X., Ohokov, J. V., Sanka, D. J. Chi, H. Wang, Y. Her, K. (b) Zhang, Z.; Hu, Z.; Yu, Z.; Lei, P.; Chi, H.; Wang, Y.; He, R. *Tetrahedron Lett.* **2007**, 48, 2415. (c) Bellina, F.; Calandri, C.; Cauteruccio, S.; Rossi, R. Tetrahedron 2007, 63, 1970. (d) Touré, B. B.; Lane, B. S.; Sames, D. Org. Lett. 2006, 8, 1979. (e) Bellina, F.; Cauteruccio, S.; Rossi, R. Eur. J. Org. Chem. 2006, 1379. (f) Wang, X.; Lane, B. S.; Sames, D. R. Lin, S. Org. Chem. 2006, 1377. (1) Wang, X., Earle, B. S., Santes, D. J. Am. Chem. Soc. 2005, 127, 4996. (g) Lane, B. S.; Brown, M. A.; Sames, D. J. Am. Chem. Soc. 2005, 127, 8050. (h) Bressy, C.; Alberico, D.; Lautens, M. J. Am. Chem. Soc. 2005, 127, 4990. (i) Lane, B. S.; Sames, D. Org. Lett. 2004, 6, 2897.
- (5)For recent C-arylation of indoles with unactivated arenes see: (a) Stuart, D. R.; Villemure, E.; Fagnou, K. J. Am. Chem. Soc. 2007, 129, 12072.
 (b) Stuart, D. R.; Fagnou, K. Science 2007, 317, 1172.
 (c) Dwight, T. A.; Rue, N. R.; Charyk, D.; Josselyn, R.; DeBoef, B. Org. Lett. 2007, 9, 3137.
- (6) (a) Liston, D. J.; Lee, Y. J.; Scheidt, W. R.; Reed, C. A. J. Am. Chem. Soc. 1989, 111, 6643. (b) Albano, V. G.; Di Serio, M.; Monari, M.; Orabona, I.; Panunzi, A.; Ruffo, F. Inorg. Chem. 2002, 41, 2672.
- (a) Nova, A.; Ujaque, G.; Maseras, F.; Lledos, A.; Espinet, P. J. Am. Chem. Soc. 2006, 128, 14571. (b) Amatore, C.; Carre, E.; Jutand, A.; (7)M'Barki, M. A.; Meyer, G. Organometallics, 1995, 14, 5605.
- (a) Lafrance, M.; Fagnou, K. J. Am. Chem. Soc. **2006**, *128*, 16496. (b) Garcia-Cuadrado, D.; Braga, A. A. C.; Maseras, F.; Echavarren, A. M. J. Am. Chem. Soc. **2006**, *128*, 1066. (8)
- (9) For a mechanistic discussion on C-2/C-3 selectivity in indole arylation, see ref 4g
- (10) Chiong, H. A.; Pham, Q.-N.; Daugulis, O. J. Am. Chem. Soc. 2007, 129, 9879 and references therein.
- (11) (a) Hirabayashi, K.; Mori, A.; Kawashima, J.; Suguro, M.; Nishihara, Y.; Hiyama, T. J. Org. Chem. 2000, 65, 5342. (b) Karabelas, K.; Westerlund, C.; Hallberg, A. J. Org. Chem. 1985, 50, 3896.
 (12) Other solvents afforded much lower conversions: CH₂Cl₂ (27%), CH₃-
- CN (14%), AcOH (50%), and DMA (50%) compared to DMF (95%).
- (13) (a) Amatore, C.; Jutand, A.; Lemaitre, F.; Ricard, J. L.; Kozuch, S.; Shaik J. Organomet. Chem. 2004, 689, 3728. (b) Schmulling, M.; Grove, D. M.; van Koten, G.; van Eldik, R.; Veldman, N.; Spek, A. L. Organometallics 1996. 15, 1384.

JA710731A